

# NUTRITION for FOODSERVICE and CULINARY PROFESSIONALS

KAREN EICH DRUMMOND I LISA M. BREFER



# NUTRITION for FOODSERVICE and CULINARY PROFESSIONALS



# NUTRITION for FOODSERVICE and CULINARY PROFESSIONALS

KAREN EICH DRUMMOND | LISA M. BREFERE

Ed.D., R.D., L.D.N., F.A.D.A., F.M.P.

C.E.C., A.A.C.





This book was set in 10/12 Minion Pro by Aptara®, Inc., and printed and bound by R.R. Donnelley.

This book is printed on acid-free paper. ⊗

Cover Photo: Nicola Pavone/iStockphoto

Contents and Preface page photo credit: Carlos Daniel Gawronski/iStockphoto

Repeated design element photo credits: (Opener)Vesna Cvorovic /iStockphoto; (Learning Objectives)
Alexandr Tkachuk /iStockphoto; (Summary) bravo1954 /iStockphoto; (Chef's note) Carlos Daniel Gawronski/iStockphoto; (Check-Out Quiz) AlexStar /iStockphoto; (Hot Topic) Hakan Dere /iStockphoto

Founded in 1807, John Wiley & Sons, Inc. has been a valued source of knowledge and understanding for more than 200 years, helping people around the world meet their needs and fulfill their aspirations. Our company is built on a foundation of principles that include responsibility to the communities we serve and where we live and work. In 2008, we launched a Corporate Citizenship Initiative, a global effort to address the environmental, social, economic, and ethical challenges we face in our business. Among the issues we are addressing are carbon impact, paper specifications and procurement, ethical conduct within our business and among our vendors, and community and charitable support. For more information, please visit our website: www.wiley.com/go/citizenship.

Copyright © 2014, 2010, 2007 by John Wiley & Sons, Inc. All rights reserved.

Published by John Wiley & Sons, Inc., Hoboken, New Jersey.

Published simultaneously in Canada.

No part of this publication may be reproduced, stored in a retrieval system, or transmitted in any form or by any means, electronic, mechanical, photocopying, recording, scanning, or otherwise, except as permitted under Section 107 or 108 of the 1976 United States Copyright Act, without either the prior written permission of the Publisher, or authorization through payment of the appropriate per-copy fee to the Copyright Clearance Center, Inc., 222 Rosewood Drive, Danvers, MA 01923, 978-750-8400, fax 978-646-8600, or on the web at www.copyright.com. Requests to the Publisher for permission should be addressed to the Permissions Department, John Wiley & Sons, Inc., 111 River Street, Hoboken, NJ 07030, 201-748-6011, fax 201-748-6008, or online at www.wiley.com/go/permissions.

Limit of Liability/Disclaimer of Warranty: While the publisher and author have used their best efforts in preparing this book, they make no representations or warranties with respect to the accuracy or completeness of the contents of this book and specifically disclaim any implied warranties of merchantability or fitness for a particular purpose. No warranty may be created or extended by sales representatives or written sales materials. The advice and strategies contained herein may not be suitable for your situation. You should consult with a professional where appropriate. Neither the publisher nor author shall be liable for any loss of profit or any other commercial damages, including but not limited to special, incidental, consequential, or other damages.

Evaluation copies are provided to qualified academics and professionals for review purposes only, for use in their courses during the next academic year. These copies are licensed and may not be sold or transferred to a third party. Upon completion of the review period, please return the evaluation copy to Wiley. Return instructions and a free of charge shipping label are available at www.wiley.com/go/returnlabel. Outside of the United States, please contact your local representative.

For general information on our other products and services, or technical support, please contact our Customer Care Department within the United States at 800-762-2974, outside the United States at 317-572-3993 or fax 317-572-4002.

Wiley also publishes its books in a variety of electronic formats. Some content that appears in print may not be available in electronic books.

For more information about Wiley products, visit our website at www.wiley.com.


Library of Congress Cataloging-in-Publication Data



### To my husband, Joe and my 4 children, Joe Jr., Julia, John, and Jeremy.

Thank you for inspiring and motivating my passion for wholesome balanced and pure cooking through the moderation of ingredients and without compromising taste, flavor, presentation, or satisfaction. The kitchen is truly the hub of our family.

Lisa M. Brefere



### CONTENTS




PREFACE XIII	Vegetable Group 39  Fruit Group 39
FUNDAMENTALS OF NUTRITION & FOODS	MyPlate: Grain, Dairy, and Protein Groups 41 Grain Group 41 Dairy Group 42 Protein Foods Group 43
	MyPlate: Empty Kcalories and Oils 45
CHAPTER 1 Introduction to Nutrition	Dietary Guidelines for Americans: Introduction and Weight Control 47
Nutrition and You 4  Why Do You Eat the Foods You Do? 7  Flavor 7  Other Aspects of Food 10  Demographics 11  Culture and Religion 11  Health 11  Social and Emotional Influences 11  Marketing and the Media 13  Environmental Concerns 13  What Are Kilocalories? 14  What Are Nutrients? 16  Characteristics of a Nutritious Diet 19  How to Recognize Whole, Processed, Fortified, and Organic Foods 21	Dietary Guidelines for Americans: Foods to Reduce and Foods to Increase 51  Reduce Sodium 51  Reduce Saturated and Trans Fats 52  Reduce Alcohol 53  Nutrients of Concern 53  Planning Menus Using MyPlate and the Dietary Guidelines for Americans 54  Food Labels 55  Nutrition Facts 56  Nutrient Claims 59  Health Claims 59  Portion Size Comparisons 61  HOT TOPIC: Finding Reliable Nutrition Information 66
Dietary Reference Intakes 24	CHAPTER 3
What Happens When You Eat? 25	Carbohydrates69
HOT TOPIC: Sustainable Food Systems 30	Introduction to Carbohydrates 70
CHAPTER 2 Using Dietary Recommendations, Food Guides, and Food Labels to Plan Menus	Simple Carbohydrates (Sugars) 71  Monosaccharides (Simple Sugars) 71  Disaccharides (Double Sugars) 72  Added Sugars 74
Introduction to Dietary Recommendations and Food Guides 34	Complex Carbohydrates 77 Starches 77

Fibers 78	Culinary Focus: Dairy and Eggs 133
Whole Grains 79	Product 133
Functions of Carbohydrates 82	Preparation 134
Digestion, Absorption, and Glycemic Response 84	Menuing and Presentation 136
Dietary Recommendations for Carbohydrates 86	HOT TOPIC: Choosing Fats and Oils 140
Added Sugars and Their Health Effects 89	CHAPTER 5
Dental Cavities 90	Protein
Obesity 90	
Diabetes 91	The Basics of Protein 144
Heart Disease 91	Protein in Food and Protein Quality 145
Hypoglycemia 91	Functions of Protein 148
Hyperactivity in Children 91	Digestion, Absorption, and Metabolism 150
Choosing Whole Grains and Their Health Effects 92	Dietary Recommendations for Protein 151
Fiber and Its Health Effects 94	Health Effects of Protein 152
	Culinary Focus: Meat, Poultry, and Fish 153
Lactose Intolerance 97	Product 153
Culinary Focus: Grains and Legumes 98	Preparation 156
Grains: Product 99	Menuing and Presentation 157
Grains: Preparation 99	HOT TOPIC: Vegetarian Eating 161
Grains: Menuing and Presentation 101	
Legumes: Product 101	CHAPTER 6
Legumes: Preparation 102	Vitamins
Legumes: Menuing and Presentation 104	
HOT TOPIC: Alternative Sweeteners 108	Basics of Vitamins 166
	Vitamin A 168
CHAPTER 4	What Vitamin A Does 168
Fats and Oils	Where to Get Vitamin A 168
Tats and Ons	Am I Getting Enough? 170
Introduction to Fats and Oils 114	Can Vitamin A Be Harmful? 170
Triglycerides 115	Vitamin D 170
Types of Fatty Acids 115	What Vitamin D Does 170
Triglycerides in Food 116	Where to Get Vitamin D 170
Trans Fats 121	Am I Getting Enough? 171
	Can Vitamin D Be Harmful? 172
Essential Fatty Acids: Omega-3 and Omega-6 Fatty Acids 122	Vitamin E 172
	What Vitamin E Does 172
Cholesterol 125	Where to Get Vitamin E 173
Functions 127	Am I Getting Enough? 173
Digestion, Absorption, and Metabolism 128	Can Vitamin E Be Harmful? 173  Vitamin C 174
Dietary Recommendations 129	What Vitamin C Does 174
Fats and Health 130	Where to Get Vitamin C 174
Heart Disease 130	Am I Getting Enough? 176
Cancer 132	Can Vitamin C Be Harmful? 176

Thiamin, Riboflavin, and Niacin 176	Am I Getting Enough? 209
What Thiamin, Riboflavin, and Niacin Do 176	Can Magnesium Be Harmful? 209
Where to Get Thiamin, Riboflavin, and Niacin 176	Sodium 211
Am I Getting Enough? 177	What Sodium Does 211
Can Thiamin, Riboflavin, or Niacin Be Harmful? 177	Where to Get Sodium 211
Vitamin B <sub>6</sub> 178	Am I Getting Enough? 212
What Vitamin B <sub>6</sub> Does 178	Can Sodium Be Harmful? 212
Where to Get Vitamin B <sub>6</sub> 178	How to Lower Sodium Intake 212
Am I Getting Enough? 178	Potassium 215
Can Vitamin B <sub>6</sub> Be Harmful? 178	What Potassium Does 215
Folate 179	Where to Get Potassium 215
What Folate Does 179	Am I Getting Enough? 215
Where to Get Folate 179	Can Potassium Be Harmful? 216
Am I Getting Enough? 181	Iron 217
Can Folate Be Harmful? 181	What Iron Does 217
Vitamin B <sub>12</sub> 181	Where to Get Iron 217
What Vitamin B <sub>12</sub> Does 181	Am I Getting Enough? 218
Where to Get Vitamin B <sub>12</sub> 182	Can Iron Be Harmful? 219
Am I Getting Enough? 182	
Can Vitamin B <sub>12</sub> Be Harmful? <b>183</b>	Zinc 220
	What Zinc Does 220
Culinary Focus: Fruits and Vegetables 183	Where to Get Zinc 220
Product 183	Am I Getting Enough? 220
Preparation 187	Can Zinc Be Harmful? 221
Menuing and Presentation 188	lodine 222
HOT TOPIC: Functional Foods and Phytochemicals 192	Culinary Focus: Nuts and Seeds 222
	Product 222
CHAPTER 7	Preparation 222
Water and Minerals 195	Menuing and Presentation 222
	HOT TOPIC: Dietary Supplements 228
Water 196	
Functions 196	
How Much Water Do You Need? 197	BALANCED COOKING
Bottled Water 198	FART
Functional Beverages 200	2 AND MENUS
Caffeine 201	
Overview of Minerals 204	
Calcium and Phosphorus 205	CHAPTER 8
What Calcium and Phosphorus Do 205	<b>Balanced Cooking Methods and</b>
Where to Get Calcium and Phosphorus 207	Techniques233
Am I Getting Enough? 208	Introduction 234
Can Calcium and Phosphorus Be Harmful? 208	Flavor 235
Magnesium 209	Herbs and Spices 235
What Magnesium Does 209	Toasting Spices and Using Spice Blends 240
Where to Get Magnesium 209	Putting It All Together: Flavor Profiles 243

Balanced Preparation 246		Morning and Afternoon Breaks 319
Balanced Cooking Methods 248		Morning Breaks 319 Afternoon Breaks 320
Dry-Heat Cooking Methods 248		
Moist-Heat Cooking Methods 253		Presentation 322
HOT TOPIC: Healthy Baking 258		Basic Principles 322  How to Make Garnishes 323
CHAPTER 9		HOT TOPIC: Sustainable Food Purchasing 326
Recipe Makeovers	261	
Introduction 262		
		PART APPLIED NUTRITION
Appetizers 264		3 / / / / / / / / / / / / / / / / / / /
Entrées 268		
Sauces and Dressings 278		
Desserts 283		CHAPTER 11
HOT TOPIC: Gluten-Free Baking 288		Handling Customers' Special
		Nutrition Requests
CHAPTER 10		Introduction 334
Balanced Menus	293	Low Kcalorie 335
		Low Fat and Cholesterol 337
Introduction 294		Low Sugar 339
Appetizers 297		Low Sodium 341
Balanced Ingredients and Preparation  Menu Ideas and Presentation 298	297	Food Allergies 342
Soups 300		Gluten Free 348
Balanced Ingredients and Preparation	300	Low Lactose 353
Menu Ideas and Presentation 302		Vegetarian and Vegan 354
Salads and Dressings 302		HOT TOPIC: Efforts to Lower Sodium in the
Balanced Ingredients and Preparation	302	Restaurant Industry 360
Menu Ideas and Presentation 304		
Entrées 306		
Balanced Ingredients and Preparation	306	CHAPTER 12
Menu Ideas and Presentation 307		Weight Management
Balanced Sauces 309		Introduction to Weight Management 364
Side Dishes 311		How Much Should I Weigh? 365
Balanced Ingredients and Preparation	311	How Obesity Affects Your Health 367
Menu Ideas and Presentation 312		How to Lose Weight 367
Desserts 314		Eating Plan 368
Balanced Ingredients and Preparation  Menu Ideas and Presentation 315	314	Exercise 372  Behavior and Attitude Modification 374
		Support 376
Breakfast 316	216	Maintenance Support 377
Balanced Ingredients and Preparation  Menu Ideas and Presentation 317	210	HOT TOPIC: Weight Loss Myths 381
MICHA IACAS ANA I IESCHLALIUH 31/		Tot lot troight 2000 mytho 001

CHAPTER 13	Bulimia Nervosa 400
Nutrition for All Ages	Binge-Eating Disorder 400
Nutrition and Menu Planning for Children 384	Nutrition for the Athlete 401
Nutrition for Children 384  Menu Planning for Children 388	HOT TOPIC: Fighting Childhood Obesity 406
Nutrition and Menu Planning for Adolescents 392  Nutrition for Adolescents 392  Menu Planning for Adolescents 393	APPENDIX A: Serving Sizes for MyPlate Food Groups and How to Count Oils and Empty Kcalories 413
Nutrition over the Lifespan: Older Adults 394  The Aging Process 394  Nutrition for Older Adults 396  Menu Planning for Older Adults 396  Eating Disorders 399	APPENDIX B: Body Mass Index Chart 421  APPENDIX C: Answers to Check-Out Quizzes 423  GLOSSARY 431  INDEX 437
Anorexia Nervosa 399	





**Nutrition for Foodservice and Culinary Professionals, Eighth Edition** is written for students in culinary programs, as well as those in hotel, restaurant, and onsite management programs. Practicing culinary and management professionals will find it useful as well. As with previous editions, this is meant to be a practical how-to book tailored to the needs of students and professionals.

Nutrition is constantly in the news, with reports on overweight Americans, vegetarian eating, school lunch, and many more topics being streamed on the Internet 24/7 and reported by the media as well. Hectic lifestyles force many to eat out or get take-out meals at least several times a week. The typical American purchases a meal, whether breakfast, lunch, dinner, or snack, from a foodservice operation about three to five times a week. As a foodservice professional, you have a responsibility to your clients to understand contemporary cooking techniques that are balanced, moderate in rich ingredients, well prepared, and, of course, great tasting. You have a captive audience of people who depend on the chef, cooks, and foodservice employees to prepare nutritious food for them with the limits and balance they require to maintain their current lifestyles.

This book is written to help you use nutritional principles to evaluate and modify menus and recipes, as well as to respond knowledgeably to customers' questions and needs. As in the previous editions, co-author Lisa Brefere, C.E.C., A.A.C., lends her firsthand experiences applying nutrition to selecting, cooking, and menuing healthy foods in restaurants and food-services. After all, we eat foods not nutrients!

# WHAT'S NEW FOR THE EIGHTH EDITION

Many important changes and additions have been made to *Nutrition for Foodservice and Culinary Professionals* to make this text even more accessible and practical. Among the most significant changes are the following:

- The *Eighth Edition* includes a discussion of the *Dietary Guidelines for Americans*, 2010, and ChooseMyPlate.gov graphic and key content.
- WileyPLUS, Wiley's online teaching and learning environment, is now available for this
  textbook. WileyPLUS is a research-based online environment for effective teaching and
  learning. WileyPLUS builds students' confidence because it takes the guesswork out of
  studying by providing a clear roadmap and many opportunities to practice and apply
  concepts.
- More photos, charts, and recipes are used to effectively convey nutrition concepts and applications in a visual manner.
- A new section, called **Culinary Focus**, is included in Chapters 3 to 7. Culinary Focus examines each food group from the perspective of a chef, from picking your ingredients to putting a new dish on the menu.
- The chapters on balanced cooking and menus (Part Two) have been thoroughly updated and expanded with more examples and tips. Recipe makeovers, which were previously

- part of Chapter 9, are now in their own chapter. Chapter 10, **Balanced Menus**, has been reorganized to give ideas and tips on balanced ingredients and preparation for each section of the menu, followed by menu ideas and presentation tips.
- Part Three, Applied Nutrition, includes a chapter on meeting customers' special nutrition
  requests. From low kcalorie to vegan, you are given ideas for foods and menu items from
  appetizer to dessert. There is also guidance to enable you to create a food allergy management plan for restaurants. Part Three also includes chapters on weight management and
  nutrition for all ages.
- More coverage of important topics in the field today—such as organic and sustainable
  foods, special diets such as gluten-free and allergy diets, healthy dining programs, and
  childhood obesity—are included. Also, every chapter now includes a Hot Topic, the
  section at the end of each chapter that discusses current areas of interest in foods and
  nutrition.



The *Eighth Edition* of *Nutrition for Foodservice and Culinary Professionals* is organized into three major parts, beginning with an introduction to nutrition and foods, continuing on to provide advice on healthy recipes and menus, and finally applying nutrition concepts.

- Part I: Fundamentals of Nutrition and Foods (Chapters 1–7) consists of two introductory chapters, followed by five chapters concerned with specific nutrients, vitamins, and minerals. The first two chapters introduce basic nutrition concepts and explain how to use the *Dietary Guidelines for Americans*, 2010, MyPlate, and food labels when planning menus. The next chapters focus on particular nutrients: carbohydrates, fats and oils, proteins, vitamins, water, and minerals.
- Part II: Balanced Cooking and Menus (Chapters 8–10) begins with a chapter dedicated to the foundations of balanced cooking, including descriptions of how to use ingredients, flavoring principles, and cooking techniques to create healthy and delicious dishes. In Chapter 9, Recipe Makeovers, Chef Lisa Brefere explains exactly how she accomplished each makeover, including many tips on ingredients and how to modify recipes and build flavor. These recipes include not only main dishes but also sauces, dressings, desserts, and others. Chapter 10, Balanced Menus, offers hundreds of examples of healthy menu items for meals and snacks, and includes examples of healthy dining programs.
- Part III: Applied Nutrition (Chapters 11–13) begins with a chapter that explains how to handle customers' special nutrition requests—such as no gluten or low sugar. Charts are given to help you determine which menu items would be appropriate for each section of the menu. Chapters 12 and 13 discuss weight management and lifespan nutrition. Chef Lisa Brefere includes tips on providing healthy meals to children.



**Nutrition for Foodservice and Culinary Professionals** contains many special features that enable students to better understand concepts and extend and test their knowledge. These pedagogical tools include tables, charts, and illustrations, as well as the following:

### **CARBOHYDRATES**

Chapter Outline Each chapter begins with a brief overview of that chapter's content, allowing students to visualize the chapter as a whole.

### CHAPTER

(3)

- Introduction to Carbohydrates
- Simple Carbohydrates (Sugars) Monosaccharides (Simple Sugars) Disaccharides (Double Sugars) Added Sugars
- Complex Carbohydrates

Starches Fibers

Whole Grains

- Functions of Carbohydrates
- Digestion, Absorption, and Glycemic Load
- Dietary Recommendations for Carbohydrate
- Added Sugars and Their Health Effects
   Dental Cavities

Obesity Diabetes

#### Hypoglycemia

Hyperactivity in Children

- . Choosing Whole Grains and Their Health Effects
- Fiber and Its Health Effects
- · Lactose Intolerance
- · Culinary Focus: Grains and Legumes

**Grains: Product** 

Grains: Preparation

**Grains: Menuing and Presentation** 

Legumes: Product

Legumes: Preparation
Legumes: Menuing and Presentation

- Check-Out Quiz
- Nutrition Web Explorer
- In The Kitchen
- . Hot Topic: Alternative Sweeteners

#### LEARNING OBJECTIVES

- Identify food sources of carbohydrates and distinguish between simple and complex carbohydrates.
- Compare and contrast glucose, fructose, sucrose, and lactose.
- Identify sugars on an ingredient label, foods high in added sugars, and the number of teaspoons of sugar in a food using a food label.
- Identify the simple sugar found in starch and fiber, list four foods rich in starch, and explain gelatinization and how starch is used in cooking.
- Identify examples of high-fiber foods and explain the difference between soluble and insoluble fiber, and between dietary fiber and functional fiber.
- Distinguish between a whole grain and a refined grain and explain why a whole grain is more nutritious.
- Summarize the functions of carbohydrates and describe how glycogen functions in the body.
- Describe how carbohydrates are digested and absorbed in the body, and explain how the body regulates the level of glucose in the blood.

- Identify foods with low to medium glycemic loads and how a low glycemic diet might affect your health.
- Discuss current recommendations for carbohydrate, sugar, fiber, and intake of fruits, vegetables, legumes and whole grains.
- Explain the health effects (if any) of added sugars on dental cavities, obesity, diabetes, heart disease, hypoglycemia, and hyperactivity in children.
- Demonstrate how to select whole grains, and list two ways eating whole grains can improve your health.
- List three ways that a high fiber diet can improve your health.
- Define lactose intolerance and describe three strategies to manage it.
- Describe how to cook whole grains and legumes.
- Create an appetizer, entrée, side dish, salad, and snack using high-fiber carbohydrate foods.
- Read food labels to identify foods using alternative

Learning Objectives A bulleted list of learning objectives at the beginning of each chapter provides students with key points and a sequential organization of the chapter.

Key Terms and Concepts
Whenever key terms and concepts are first introduced, their definitions can be found in these sidebars, located right next to the bolded term.

Carbohydrate A large class of nutrients, including sugars, starch, and fibers, that function as the body's primary source of energy.

Photosynthesis A process in which plants use energy from sunlight to convert carbon dioxide and water to carbohydrate.

Simple carbohydrates or sugars A form of carbohydrate

You may, like many Americans, have a love-hate relationship with carbohydrates. You love to eat them, especially snack foods like cookies or pretzels or soda (and they are so easy to eat or drink), but you hate them because they have a reputation for being fattening. Carbohydrates include sugars, starches, and fiber. As you will learn in this chapter, carbohydrates containing fiber are your healthiest carbohydrates, including whole grains (such as whole wheat and products made from them), fruits, and vegetables.

We find carbohydrates in many of the foods we eat. Grains, such as oats and rice, are rich in carbohydrates. When grains such as wheat are ground, it produces flour used to bake breads, tortillas, crackers, cakes, and cookies (Figure 3-1). Fruits, vegetables, and milk also contain carbohydrates.

As you may have noticed, most carbohydrate foods are plant foods. Plants make their own carbohydrates in a process known as **photosynthesis**. In photosynthesis, plants use carbon dioxide from the air, water from the soil, and energy from the sun to make a carbohydrate called glucose. The plant then uses the energy in carbohydrates to grow and be healthy, much like we do.



#### SIIMMARY

- In lactose intolerance, lactase is deficient so lactose (milk sugar) is not split into its components in the small intestines. Instead, it travels to the colon where it attracts water and causes bloating and diarrhea. In addition, intestinal bacteria ferment lactose and produce gas. Symptoms usually occur with 30 minutes to 2 hours and clear up within 2 to 5 hours.
- 2. Lactose intolerance is an inherited problem and is especially prevalent among Asians,
  Native Americans, African Americans, and Latinos.
- 3. Treatment for lactose intolerance includes a diet limited in lactose (present in dairy and added to some other foods), use of lactose-free milk and milk products and/or lactase, and consuming small servings of dairy with a meal and/or dairy products lower in lactose (such as hard cheeses and yogurt) as tolerated.

**Summary** Designed to help students focus on the important concepts within each chapter, a summary is given after each section within a chapter.

Chef's Tips Chef's Tips provide an experienced chef's advice on all aspects of cooking, including which foods go together, how to use foods' natural colors to create an attractive dish, and how to use culinary techniques to create healthy and delicious dishes.



#### VELOUTÉ SAUCE

Velouté sauce is a classic mother sauce, used in a variety of preparations as a base for sauces, soups, and stews. It is made with a flavorful stock, usually chicken and fish, and thickened with a traditional butter and flour, cooked blond roux. The flavor and mouthfeel of this sauce is critical to a variety of popular dishes, including fricassee, a la king sauces, fish and oyster stew, as well as soups such as Billy Bi soup (Cream of Mussels), cream of chicken, mushroom, asparagus, and broccoli soup.

This alternative sauce can be the foundation of a lighter cooking style. A good, defatted stock with a lighter thickening option can be an accepted alternative to this classic sauce with stermely favorable results using high-quality fresh ingredients. This base sauce can be used in a variety of cooking applications, in sauce making (such as seven onion sauce, marsala, horseradish, and curny) or in soup preparation (such as corn and fish chowders, shrimp and lobster bisque, or cream of broccoil and spinach). Selections using this balanced sauce, such as pot pies; winter vegetable stews; veal and wild mushroom; pork with chilles, new potatoes, onions, and peppers; snapper or shellfish stews create interesting choices withe still maintaining balance.



### CULINARY FOCUS: GRAINS AND LEGUMES

Most Americans need to get more whole grains and legumes such as beans into their diet. Both whole grains and legumes are very nutritious, contain little fat, and are filling due to their fiber content. This section will help you highlight dishes with grains and legumes on the menu.

Culinary Focus Culinary Focus, which replaces "Food Facts," examines various food groups from the perspective of a chef. Organized into Product, Preparation, and Menuing and Presentation, Culinary Focus is full of tips for you to use to produce tasty and healthy menu items. You will find this feature in Chapters 3-7.



### HOT TOPIC

**ALTERNATIVE SWEETENERS** 

he introduction of diet soda in the 1950s sparked the widespread use of alternative sweeteners, substitutes for sugar that provide no, or almost no, kaofries. If you drink diet soda, look at the food label and see which alternative sweeteners are present. The following alternative sweeteners are proved for use by the Food and Drug Administration: saccharin, aspartame, acesulfame potassium, surcalose, and neotame. The only one that contains kcalories is aspartame—but because so little is used, the kcalories are close to 0. Besides offering virtually no kcalories, alternative sweeteners are beneficial because they do not cause tooth deap of rocce insulin levels to rise as do added sugars such as high-fructose

Because they are considered food additives, the FDA requires that they be tested for safety before going on the market. The FDA uses the concept

#### Approved Alternative Sweeteners

### SACCHARIN

Saccharin, discovered in 1879, has been consumed by Americans for more than 100 years. Its use in foods increased slowly until the two World Wars, when its use increased dramatically due to sugar shortages. Saccharin is about 200 to 700 times sweeter than sucrose and is excreted unchanged directly into the urine. It is approved for use at specific maximum amounts in foods and beverages and as a tabletop sweetener. Known as Sweet'N Low or Sweet Twin, it is sold in liquid, tablet, packet, ait is sold in liquid, tablet, packet, at is consumers with an aftertaste, it is frequently combined with other alternative sweeteners, such as aspartament.


ASPARTAME

Aspartame is approximately 160 to 220 times sweeter than sucrose and has an acceptable flavor with no bitter afterfaste. It is marketed under the brand names NutraSweet and Equal. Aspartame is approved as a general-purpose sweetener and is found in diet sodas, cocoa mixes, pudding and gelatin mixes, fruit spreads and toppings, and other foods. If you drink diet soft drinks, chances are, they are sweetened with aspartame. Fountain-made diet soft drinks are more commonly sweetened with a blend of aspartame and saccharin, because saccharin helps provide increased stability.

Aspartame breaks down during prolonged heating and starts to lose its sweetness. For stovetop cooking, it is best to add aspartame at the end of cooking or after removing the food from the heat. For baking, it is best to use aspartame with regular sweetnems such as brown sugar in specially sug-

Hot Topics Hot Topics promote critical thinking and discussion forums on current issues related to nutrition, including functional foods and phytochemicals, gluten-free cooking, and sustainable foods. Every chapter contains a Hot Topic.

Check-Out Quiz At the end of each chapter, a Check-Out Quiz allows students to check their comprehension of the chapter's concepts. Answers to these quizzes are found in Appendix C.



#### NUTRITION WEB EXPLORER

For a complete list of websites for the following activities, please visit the companion book page at www.wiley.com/collage/dy.upmpnd

#### JOSLIN DIABETES CENTER

Joslin Diabetes Center is an excellent site to learn almost anything about diabetes. Click on "Diabetes Information," then click on "Diabetes & Nutrition." Read one of the articles under "Successful Eating with Diabetes" and summarize.

Nutrition Web Explorer This feature encourages students to visit specific websites in order to learn more about a wide variety of topics. Students are usually asked to complete a specific, written assignment for each website.

In the Kitchen In the Kitchen is a new feature found in all chapters that brings the content of the text directly into the kitchen. Students are first asked to prepare menu items, such as low kcalorie foods in the chapter on weight management. Then students complete a brief written assignment based on the topic and recipes. The recipes and assignment sheets are in the Instructor's Manual.

### IN THE KITCHEN

### Whole Grain and High Fiber Cooking

Each group of students will prepare two recipes as follows.

- Traditional Rice Pilaf and Cracked Wheat Pilaf
- Smoked Chicken Noodle Soup and Smoked Chicken Soup with Lentils
- Hearty Beef Chili and Hearty Turkey Chili with Beans
- Raisin Muffins and Raisin Bran Muffins
- Traditional Pasta with Marinara Sauce and Whole Wheat Pasta with Marinara Sauce
- Blueberry Buttermilk Pancakes and Whole Grain Pancakes with Blueberries

As you can see, the second recipe in each pair includes whole grains and good sources of fiber. Your instructor will hand you a worksheet at the end to compare the fiber content of all the dishes, as well as compare and evaluate each dish's taste and appearance.

**Glossary** All key terms and definitions are listed in the glossary, easily found in the back of the book.

**Appendices** A very useful reference for readers, the appendices include a variety of useful information, including serving sizes for MyPlate food groups and body mass index charts. Additional appendix materials on the nutritive value of foods, food patterns, Dietary Reference Intakes, sample menus, and growth charts for children and adolescents can also be found on the Book Companion Website: www.wiley.com/college/drummond.

### **WileyPLUS**

WileyPLUS, Wiley's online teaching and learning environment, integrates the entire digital textbook with the most effective instructor and student resources to accommodate every learning style.

With WileyPLUS:

- Students achieve concept mastery in a rich, structured environment that's available 24/7.
- Instructors personalize and manage their courses more effectively with assessment, assignments, grade tracking, and more.

WileyPLUS can complement the current textbook or replace the printed text altogether.

### For Students

Different learning styles, different levels of proficiency, different levels of preparation—each student is unique. *WileyPLUS* empowers each of them to take advantage of individual strengths:

- Students receive **anytime/anywhere access** to resources that address their demonstrated needs, and they get immediate feedback and remediation when needed.
- Integrated multimedia resources—including videos, animations, worksheets, interactive activities such as Create-a-Plate and Revise-a-Recipe, and much more—offer multiple study paths to fit each student's learning preferences and encourage more active learning.
- Students can take advantage of many opportunities for self-assessment linked to relevant
  portions of the text. They can take control of their own learning and practice until they
  master the material.

#### For Instructors

WileyPLUS empowers instructors with tools and resources that make teaching even more effective:

- Instructors can customize their classroom presentations with a wealth of resources and functionality, from PowerPoint slides to a database of rich visuals. They can even add their own materials to their *WileyPLUS* courses.
- Instructors can identify students who are falling behind and intervene accordingly, without waiting to see them during office hours.
- Instructors can take advantage of the program's pre-built assignments and extensive
  question bank, therefore simplifying and automating such tasks as student performance
  assessment, creating assignments, scoring student work, keeping grades, and more.

### Create-a-Plate and Revise-a-Recipe

Create-a-Plate interactive exercises help students create their own virtual plate of food and also provide those guidelines and hints on how to make a healthy meal. Students can build a plate by selecting a menu and seeing real-time nutritional analysis based on their selections. As modifications are made, nutritional information adjusts, helping to create a balanced meal. In addition to creating balanced meals, students can use this exercise to create meals with specific guidelines, such as low in kcalories or high in fiber or protein.

Through the *Revise-a-Recipe* interactive exercises, students are provided recipes to choose from, and then immediately can see how the recipe's nutritional values change as ingredients are adjusted or substituted based on the goals of the activity.



A *Study Guide* (ISBN: 978-1-118-50721-6) for students is available to help reinforce nutrition concepts and allow students to make nutrition applications.

A *Companion Website* (www.wiley.com/college/drummond) provides links to both the Student and Instructor websites. The **Student Website** includes self-tests as well as a number of interactive activities that are designed to reinforce key concepts from each chapter. The Student Website also includes supplementary recipes.

From the **Instructor Website**, instructors can download the *Instructor's Manual* as well as PowerPoint slides, *Study Guide* solutions, test bank questions and answers, and student worksheets and activites for each chapter. A selection of bonus recipes is also available here.

An *Instructor's Manual* (ISBN: 978-1-118-50696-7) that includes class outlines, student worksheets, key terms and definitions, In the Kitchen recipes and activities, and test questions and answers is available. Please contact your Wiley representative for a copy or visit the companion website to download a copy.

# ACKNOWLEDGMENTS

We are grateful for the help of all the educators who have contributed to this and previous editions through their constructive comments.

Chuck Becker, Pueblo Community College, CO

Marian Benz, Milwaukee Area Technical College, WI

Benjamin Black, Trident Technical College, SC

Alex Bladowski, North Georgia Technical College, Currahee Campus

Cynthia Chandler, Sullivan University, KY

Nicole Dowsett, The Art Institute of Charlotte, NC

William J. Easter, Des Moines Area Community College, IA

Collen Engle, Sullivan University, KY

Jo Anne Garvey, Metropolitan Community College, NE

Dona Greenwood, Florida International University

Keith E. Gardiner, Guilford Technical Community College, NC

Julienne M. Guyette, Atlantic Culinary/McIntosh College, NH

Chef Herve Le Biavant, California Culinary Academy

Marjorie Livingston, The Culinary Institute of America, NY

Debra Macchia, College of DuPage, IL

Jacinda Martin, Niagara College, ON, Canada

Aminta Martinez Hermosilla, Le Cordon Bleu College of Culinary Arts—

Las Vegas, NV

Kevin Monti, Western Culinary Institute, OR

Renee Reagan-Moreno, California Culinary Academy

Mary L. Rhiner, Kirkwood Community College, IA

Richard Roberts, Wake Technical Community College, NC


Vickie S. Schwartz, Drexel University, PA

Joan Vogt, Kendall College, IL

Donna Wamsley, Hocking Technical College, OH

Wes Wilkinson, Algonquin College, ON, Canada

Jane Ziegler, Cedar Crest College, PA





# WileyPLUS is a research-based online environment for effective teaching and learning.

WileyPLUS builds students' confidence because it takes the guesswork out of studying by providing students with a clear roadmap:

- what to do
- · how to do it
- · if they did it right

It offers interactive resources along with a complete digital textbook that help students learn more. With *WileyPLUS*, students take more initiative so you'll have greater impact on their achievement in the classroom and beyond.



WileyPLUS

# ALL THE HELP, RESOURCES, AND PERSONAL SUPPORT YOU AND YOUR STUDENTS NEED! www.wileyplus.com/resources



2-Minute Tutorials and all of the resources you and your students need to get started

### **WileyPLUS**

Student Partner Program

Student support from an experienced student user

### **Wiley Faculty Network**



Collaborate with your colleagues, find a mentor, attend virtual and live events, and view resources www.WhereFacultyConnect.com

### WileyPLUS

Quick Start

Pre-loaded, ready-to-use assignments and presentations created by subject matter experts



Technical Support 24/7
FAQs, online chat,
and phone support
www.wileyplus.com/support



Your WileyPLUS Account Manager, providing personal training and support **CHAPTER 1** Introduction to Nutrition

**CHAPTER 2** Using Dietary Recommendations, Food Guides,

and Food Labels to Plan Menus

**CHAPTER 3 Carbohydrates** 

**CHAPTER 4** Lipids: Fats and Oils

CHAPTER 5 Protein
CHAPTER 6 Vitamins


**CHAPTER 7 Water and Minerals** 

# PART

# FUNDAMENTALS OF NUTRITION & FOODS







### INTRODUCTION TO NUTRITION

### CHAPTER

1

- Nutrition and You
- Why Do You Eat the Foods You Do?

Flavor

Other Aspects of Food

**Demographics** 

**Culture and Religion** 

Health


**Social and Emotional Influences** 

Marketing and the Media

**Environmental Concerns** 

• What Are Kilocalories?

- What Are Nutrients?
- Characteristics of a Nutritious Diet
- How to Recognize Whole, Processed, Fortified, and Organic Foods
- Dietary Reference Intakes
- What Happens When You Eat?
- Check-Out Quiz
- Nutrition Web Explorer
- In The Kitchen
- Hot Topic: Sustainable Food Systems



### LEARNING OBJECTIVES

- Explain what nutrition is and why it should be important to you on a personal level and as a culinary/foodservice professional.
- Identify three food groups we don't eat enough of and two food groups we eat too much of.
- Define flavor and explain how it involves all five senses.
- Discuss five factors that influence what you eat.
- Define kilocalories, identify the three factors that influence the number of kcalories you use every day, and explain the effect of the following on basal metabolic rate: gender, age, exercise, and growth.
- Name the six classes of nutrients and their characteristics.

- Give two examples of foods that are nutrient dense and two that are empty kcalorie foods and explain why you chose these foods.
- Describe four characteristics of a nutritious diet.
- Identify a given food as a whole food, processed food, enriched or fortified foods, and/or organic food.
- Explain what is meant by Recommended Dietary Allowance, Adequate Intake, and Tolerable Upper Intake Level of a nutrient.
- Explain how food is digested and absorbed in the gastrointestinal tract.
- To run a sustainable facility, list five steps chefs are taking in the kitchen and five steps managers are taking in the dining room and production areas.



Americans are fascinated with food: choosing foods, reading newspaper articles on food, finding recipes online, preparing and cooking foods, checking out new restaurants, and, of course, eating foods. Why are we so interested in food? Of course, eating is fun, enjoyable, and satisfying, especially when we are eating with other people whose company we like. You probably know that eating the right foods and eating the right amounts of foods are part of a healthy lifestyle. A healthy lifestyle also involves maintaining a healthy weight, being physically active, getting enough sleep, and not smoking.

**Nutrition** is a science that studies nutrients (such as protein or vitamin C) found in foods and the body. Nutrition is important because what you eat can affect your health. Almost daily you are bombarded with news reports that something in the food you eat, perhaps a nutrient such as sugar, may not be good for you—that it may indeed cause or complicate conditions such as diabetes or heart disease. Nutrition researchers look closely at the relationships between nutrients and disease, as well as the processes by which you choose what to eat and the balance of foods and nutrients in your diet.

**Nutrients** are the nourishing substances in food that give you energy, allow your body to grow, and keep you feeling healthy. They help regulate many processes that go in your body, such as the beating of your heart or the digesting of food in your stomach. Examples of nutrients include carbohydrates, fats, protein, water, and vitamins. In summary, nutrition is a science that studies nutrients and other substances in foods, and how they affect the body, especially in terms of health and disease. Nutrition also explores why you choose the foods you do and the type of **diet** you eat.

Diet is a word that has several meanings. Anyone who has tried to lose weight has no doubt been on a diet. In this sense, diet means a weight-reducing diet and is often thought of in a negative way. But a more general definition of diet is the foods and beverages you normally eat and drink every day. Of course, your normal diet may change, such as when you started college and had new places to eat.

Your lifestyle choices, including diet, strongly influence whether you might get heart disease, cancer, and stroke—the three biggest killers in the United States. Your genetics and environment can also put you at greater risk for disease. Table 1-1 takes a look at diet-related diseases and some of their risk factors. A risk factor is anything that affects your chance of get-

Nutrition A science that studies nutrients and other substances in foods and in the body and the way those nutrients relate to health and disease. Nutrition also explores why you choose particular foods and the type of diet you eat.

**Nutrients** The nourishing substances in food that provide energy and promote the growth and maintenance of your body.

**Diet** The food and beverages you normally eat and drink.

	TABLE 1-1	A Look at Diet-related Diseases
	Cardiovascular disease	<ul> <li>37 percent of Americans have cardiovascular disease.</li> <li>Major risk factors include high levels of blood cholesterol, overweight and obesity, high blood pressure, physical inactivity, type 2 diabetes, and smoking.</li> </ul>
	High blood pressure (hypertension)	<ul> <li>34 percent of American adults have high blood pressure.</li> <li>36 percent of American adults have blood pressure numbers that are higher than normal, but not yet in the high blood pressure range.</li> <li>Dietary factors that increase blood pressure include excessive sodium intake, overweight and</li> </ul>
		<ul><li>obesity, and excess alcohol consumption.</li><li>High blood pressure is a risk factor for heart disease, stroke, heart failure, and kidney disease.</li></ul>
	Cancer	<ul> <li>Almost one in two men and women will be diagnosed with cancer during their lifetime.</li> <li>Dietary factors are associated with risk of some types of cancer, such as breast (post-menopaus-al), colon, kidney, mouth, and esophagus.</li> </ul>
	Diabetes	<ul> <li>Almost 11 percent of Americans ages 20 years and older have diabetes. The vast majority of cases are type 2 diabetes, which is heavily influenced by diet and physical activity.</li> <li>About 35 percent of American adults have pre-diabetes. Pre-diabetes means that blood glucose levels are higher than normal, but not high enough to be called diabetes.</li> </ul>
<u> </u>	Source: US Department o	f Agriculture and US Department of Health and Human Services. Dietary Guidelines for Americans, 2010, 7th ed.

ting a disease. For example, if you get little to no physical activity (such as walking), you are at a higher risk of getting heart disease.

Poor diet and physical inactivity are the most important factors contributing to an epidemic of overweight and obesity in this country. The most recent data indicate that 73 percent of men and 64 percent of women are overweight or obese, and 32 percent of children and adolescents ages 2 to 19 years are overweight or obese.

If you are overweight or obese, you have an increased risk of many health problems, such as type 2 diabetes and heart disease. These increased health risks are not limited to adults. More children and adolescents are being diagnosed with type 2 diabetes and high blood pressure than in the past. Preventing obesity in childhood is an important way to combat and reverse the obesity epidemic, because overweight children are more likely to be overweight or obese as adults than normal-weight children.

Eating healthy can help you maintain a healthy body weight as well as reduce your risk of heart disease, high blood pressure, diabetes, and several types of cancer. As described in the Dietary Guidelines for Americans, 2010, eating healthy means focusing on foods such as the following:

- Vegetables
- Fruits
- Beans and peas
- Whole grains (such as whole wheat bread or oatmeal)

(Washington, DC: US Government Printing Office, December 2010).

- Fat-free or low-fat milk and milk products
- Lean meats and poultry
- Seafood
- Nuts and seeds

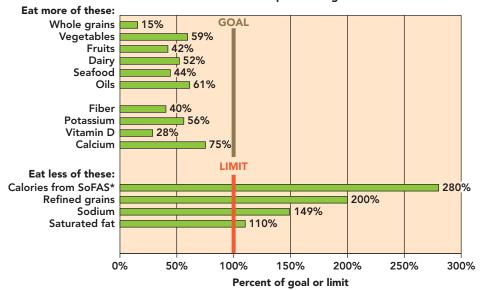
Healthy eating also includes eating minimal solid fats (such as butter), sugars, or sodium (found in salt). Figure 1-1 shows how typical American diets compare to the Dietary Guidelines for Americans. Unfortunately, we eat too few whole grains, fruits, vegetables, seafood, and dairy, and we eat too many foods high in solid fat and sugar (such as cookies and most sweets), as well as too many foods high in sodium.

Now that you know that good nutrition, as part of a healthy lifestyle, is beneficial for your long-term health, we can look at why good nutrition is important for foodservice and

### FIGURE 1-1 How American diets compare to recommendations.

Source: US Department of Agriculture and US Department of Health and Human Services. Dietary Guidelines for Americans, 2010, 7th ed. (Washington, DC: US Government Printing Office, December 2010).

### Usual intake as a percent of goal or limit



\*SoFAS-solid fats and added sugars.

culinary students. Even though restaurants sell a lot of big hamburgers and fries, the National Restaurant Association reported in 2011 that 71 percent of adults are trying to eat healthier at restaurants than two years earlier. Research from the NPD Group shows that consumers have indeed been ordering fewer foods high in sugar content (such as carbonated soft drinks) and high in fat (such as hot dogs). At the same time, more consumers are selecting healthier foods such as grilled chicken, fruit, and yogurt. Consumers who seek healthy options are looking for fresh and nutritious ingredients.

When professional chefs, all members of the American Culinary Federation, were asked to identify the top 20 trends in foods, beverages, cuisines, and culinary themes for the National Restaurant Association's "What's Hot in 2012" survey for full-service restaurants, nutrition/ health was one of the top trends. Other related trends included the following:

- Gluten-free/food-allergy conscious
- Sustainability and locally grown and sourced foods
- Children's nutrition and healthful kids' meals (Figure 1-2) with whole grains, fruits, and vegetables
- Restaurant gardens

FIGURE 1-2 Feeding children nutritious meals is a trend in foodservice.

Courtesy of Monkey Business Images/Shutterstock.



Surveys for quickservice restaurants showed similar trends. This is significant, considering that the average consumer spends 49 percent of their food budget in restaurants.

Understanding good nutrition is important for you on both a personal and a professional level. This introductory chapter explores why we choose the foods we eat and then explains several important nutrition concepts that build a foundation for the remaining chapters. You will learn more about nutrients, kcalories, empty-kcalorie foods, characteristics of a nutritious diet, and how to recognize whole foods, processed foods, and organic foods in a grocery store.

### S U M M A R Y .....

- 1. Nutrition is a science that studies nutrients and other substances in foods and in the body and the way those nutrients relate to health and disease. Nutrition also explores why you choose particular foods and the type of diet you eat. Nutrients are the nourishing substances in food that provide energy and promote the growth and maintenance of your body.
- 2. Eating healthy can help reduce your risk for heart disease, high blood pressure, diabetes, and several types of cancer, as well as help you maintain a healthy body weight.
- 3. Americans eat too few whole grains, fruits, vegetables, seafood, and dairy, and we eat too many foods high in solid fat and sugar (such as many desserts) as well as processed foods high in sodium.
- 4. Many adults are trying to eat healthier at restaurants by ordering fewer foods high in sugar and/or fat. Consumers are looking for fresh and nutritious ingredients such as grilled chicken, fruit, and yogurt.

# Y DO YOU EAT THE FOODS YOU DO?

Think about what you ate for your last meal yesterday. Did you eat at your job, at home, or out with friends? Were you making food choices based on cost or convenience, taste, or simply what foods are familiar to you? As you can see from this list, many factors influence what you eat:

- Flavor
- Other aspects of food (such as cost, convenience, nutrition)
- Demographics
- Culture and religion
- Health
- Social and emotional influences
- Marketing and the media
- Environmental concerns

Now we will look at these factors in depth.

### **FLAVOR**

The most important consideration when choosing something to eat is the taste of the food (Figure 1-3). You may think that taste and flavor are the same thing, but taste is actually a component of flavor. Flavor is an attribute of a food that includes its taste, smell, feel in the mouth or texture, temperature, and even the sounds made when it is chewed. Flavor is a combination of all five senses: taste, smell, touch, sight, and sound. The taste buds in your mouth and the smell receptors in your nose work together to deliver signals to the brain that are translated into the flavor of food.

Flavor An attribute of a food that includes its taste, smell, feel in the mouth, texture, temperature, and even the sounds made when it is chewed.



FIGURE 1-3 The most important consideration when choosing something to eat is taste.

Courtesy of Anna Omelchenko/Shutterstock.

Taste Sensations perceived by the taste buds on the tongue.

Taste buds Clusters of cells found on the tongue, cheeks, throat, and roof of the mouth. Each taste bud houses 60 to 100 receptor cells that bind food molecules dissolved in saliva and alert the brain to interpret them.

Umami A taste often referred to as "savory" that is characteristic of monosodium glutamate and is associated with meats, mushrooms, tomatoes, Parmesan cheese, and other foods. It is a basic taste along with sweet, sour, salty, and bitter.

### **Taste**

Taste comes from 10,000 taste buds—clusters of cells that resemble the sections of an orange. Taste buds, found on the tongue, cheeks, throat, and roof of the mouth, house 60 to 100 receptor cells each. The body regenerates taste buds about every three days.

These taste cells bind food molecules dissolved in saliva and alert the brain to interpret them. Although the tongue is often depicted as having regions that specialize in particular taste sensations—for example, the tip is said to detect sweetness—researchers know that taste buds for each sensation (sweet, salty, sour, bitter, and umami) are actually scattered around the tongue. In fact, a single taste bud can have receptors for all five sensations. We also know that the back of the tongue is more sensitive to bitter, and that food temperature can influence taste. For example, sugar seems sweeter at warmer temperatures whereas salt tastes stronger at colder temperatures.

Taste buds are most numerous in children under age six, and this might explain why youngsters are such picky eaters (Figure 1-4). We know that many children do not like bitter taste, thereby interfering with vegetable consump-

tion. However their heightened sensitivity to bitter tastes will decrease with age and they will eventually eat more vegetables as long as they are presented with them. As for older adults, it is normal for smell and taste to gradually decline. By age 50, the number of taste buds begins to decrease, which may explain why some older people like saltier and spicier foods. Smoking and some medications also reduce the ability to taste food normally.

Umami, the fifth basic taste, differs from the traditional sweet, sour, salty, and bitter tastes by providing a savory, sometimes meaty, sensation. Umami is a Japanese word, and the taste is evident in many Japanese ingredients and flavorings, such as seaweed, dashi stock, soy sauce, and mushrooms, as well as other foods. The umami taste receptor is very sensitive to glutamate, an amino acid found in protein that occurs in foods such as meat, fish, and milk, and it is often added to processed foods in the form of the flavor enhancer monosodium glutamate (MSG). MSG is an inexpensive, intensely umami ingredient with no off-flavors. Despite the frequent description of umami as meaty, many foods, including mushrooms, tomatoes, and Parmesan cheese, have a higher level of glutamate than an equal amount of beef or pork. This explains why foods that are cooked with mushrooms or tomatoes seem to have a fuller, rounder taste than when cooked alone.

Umami flavor is strengthened when sodium is present, which explains why tomatoes have a strong taste after adding salt. Many popular sauces for cooking combine savory and salty tastes—think of ketchup, soy sauce, or fish sauce.

FIGURE 1-4 Taste buds are most numerous in children under age six, which might explain why they can be picky eaters.

Courtesy of Zurjeta/Shutterstock.





FIGURE 1-5 The heat of hot peppers is felt not by the taste buds but by pain receptors in the mouth that sense heat. Reprinted with permission of John Wiley & Sons, Inc.

When incorporating umami ingredients such as Parmesan cheese and tomato products into recipes, chefs can reduce the fat and salt content of foods without sacrificing flavor. Chefs can also build umami flavor through cooking techniques. Any process that breaks down protein—such as drying, aging, curing, and slow cooking—increases umami because glutamate is released from protein.

If you like to eat hot chili peppers, you may wonder what kind of taste it has. The heat of chili peppers is not felt by the taste buds. The substance that makes a chili so hot is called capsaicin. Capsaicin actually binds with pain receptors in the mouth and throat that are responsible for sensing heat (Figure 1-5). When you eat, you perceive heat or cooling in the food.

### **Smell**

If you could only taste sweet, salty, sour, bitter, and umami, how could you taste the flavor of cinnamon, chicken, or any other food? This is where smell comes in. Your ability to identify the flavors of specific foods requires smell.

The ability to detect the strong scent of a fish market, the antiseptic odor of a hospital, the aroma of a ripe melon or a glass of wine, and thousands of other smells is possible thanks to a yellowish patch of tissue the size of a quarter high up in your nose (Figure 1-6). This patch is actually a layer of 12 million specialized cells, each sporting 10 to 20 hairlike growths that bind with the smell and send a message to the brain. Our sense of smell may not be as refined as that of dogs, which have billions of olfactory cells, but we can distinguish among about 10,000 scents.

Of course, if you have a bad cold and mucus clogs up your nose, you lose some sense of smell and everything tastes bland. With a cold, you can still taste salty and sweet, but you will have a hard time distinguishing the difference between flavors.

You can smell foods in two ways. If you smell coffee brewing while you are getting dressed, you smell it directly through your nose. But if you are drinking coffee, the smell of the coffee goes to the back of your mouth and then up into your nose. To some extent, what you smell (or taste) is determined by your genetics and also your age.

FIGURE 1-6 The sense of smell and detecting the aromas in wine is the way wine is

Courtesy of Chiyacat/Shutterstock.

### Touch

All foods have texture—think of a tender cookie or a smooth soup. The human body is very adept at evaluating a food's texture. We use not only the sense of feeling in our mouths—or mouthfeel, as food professionals refer to it—but also our other senses to evaluate the texture of foods. Textures can range from moist to dry, tender to tough, fluid to solid, thick to thin, gritty/rough to smooth, coarse to fine, hard to soft, crunchy to soggy. Even carbonated drinks have texture—they tingle in your mouth as you drink them.

Texture Those physical properties of food that can be felt with the tongue, mouth, teeth, or fingers—such as tender, juicy, or firm.

Mouthfeel How the texture of a food is perceived in the mouth.